**AGRON NICAJ** US Fconomist

**Economic Research Office** 

T: +1 (646) 357 6180 E: anicaj@us.mufg.jp

MUFG Bank. Ltd. A member of MUFG, a global financial group

# Strong consumption and sticky prices

# April 26, 2024

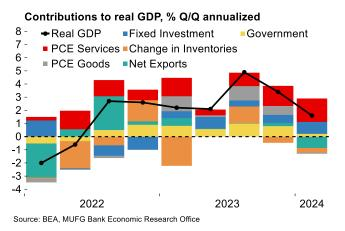
- The US economy had a relatively strong expansion in Q1 2024, supported by accelerated services consumption and fixed investment growth. Goods consumption fell, but much of it was driven by volatility in the automotive sector and weaker demand for gasoline and other energy goods. Export growth was minimal, and expectations for the rest of 2024 will be a balance between a stronger US dollar, driven by a divergence in Fed policy and that of other central banks, and recovering global demand.
- Inflation accelerated in Q1 2024, driven primarily by core services, and supported by elevated housing price growth. Traditional contributors to services inflation, such as wage growth, are likely not driving the recent trend. Rather, real price rigidity and delayed inflation of sticky-price items may be to blame.

## Strong services spending and weak exports

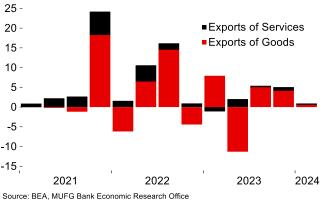
Real GDP expanded at an annual rate of 1.6% in Q1 2024, down from 3.4% in Q4 2023. (Chart 1). Though growth was slower, the economy is still very much in an expansionary phase. Services consumption accelerated to 4% annualized growth, up from 3.4% in Q4 2023, and fixed investments accelerated to 5.3% annualized growth, driven by strong growth in residential investments amid the recovery in new home building.

Slower government spending growth and negative contributions from goods consumption and net exports weighed on GDP growth in Q1, some of which may reverse in the coming quarters. For government spending, growth will likely remain positive and potentially accelerate in the second half of 2024, with defense spending as a likely major contributor. On the consumer end, durable goods consumption was brought down by a contraction in spending on motor vehicles and parts (-9.0% annualized growth) and in recreational goods and vehicles (-1.6% annualized).





monetary policy signal continued weakness ahead



Contribution to % change in real exports, % points



Motor vehicle consumption has been especially volatile in the post-pandemic era, and this negative contribution may not be indicative of broad weakness in demand for goods. For nondurable goods, consumption growth was essentially flat, but much of the weakness can be attributed to gasoline and other energy goods (-11% annualized growth). The overall contraction in goods consumption may be short-lived.

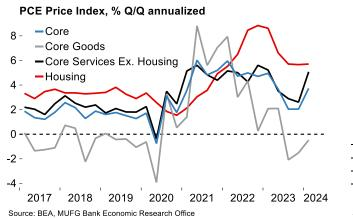
More likely to endure is weakness in exports. In Q1, net exports contributed -0.86% points to overall GDP (Chart 1). Growth was still positive (Chart 2) but imports heavily outweighed exports. Going forward, the US export market will face headwinds from the Fed's interest rate policy, but stronger global demand may offset some of the effect.

It is becoming increasingly likely that the first Fed rate cut will not occur until the second half of this year, at the earliest. This is at odds with other major central banks, including the European Central Bank and the Bank of England, and any diversion in policy will likely strengthen the US dollar. However, demand has been improving in major export economies, primarily in Europe, and this can offset some of the negative impact on exports that a strong dollar will have.

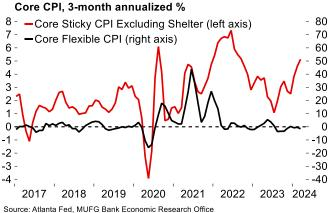
### Sticky prices, not sticky inflation

The Fed's preferred inflation measure accelerated in Q1 2024, with core price growth growing at an annual rate of 3.7%, up from 2.0% in Q4 2023 (Chart 3). Growth was primarily driven by accelerating core services excluding housing prices (5.1% annualized) and elevated housing inflation (5.7% annualized).

Year-over-year inflation presents a more plateaued view, with core PCE standing at 2.8% in both February and March of this year. This is perhaps the more appropriate interpretation of current inflation, rather than the waves presented when observing quarterly growth. Though prices are accelerating at a 3-month rate, the typical underlying drivers of inflation are not. As mentioned, services inflation is the primary driver of this recent re-acceleration, but wage growth (historical contributor to services inflation) is easing and leading indicators of wage growth (i.e., quits rate) signal further easing. So why are services prices accelerating? Price rigidity of certain spending categories may be to blame.



# Chart 3: Core services excluding housing has been the major Chart 4: Delayed inflation from sticky price spending categories may be to blame for the recent re-acceleration



"Sticky" is often used to depict elevated inflation levels, but the term more appropriately describes the price level of certain spending categories rather than the price change. In other words, prices are sticky, not price growth. This is relevant because certain items change in price much less frequently than others, and the current re-acceleration in inflation may be delayed price growth of these spending categories.



driver of re-accelerating inflation

Shown in Chart 4, the 3-month percent change in core CPI is negative for flexible price items (those that change in price every 0.5 to 4 months) but is accelerating for sticky price items (those that change in price every 5 to 26 months), many of which are services. Though not definitive, price pressures that peaked in 2022 and 2023 may be materializing now in sticky price spending categories, potentially driving the reacceleration in inflation on a quarterly basis.

It is important to note that although the CPI and PCE differ in inflation level, the underlying categories driving change are largely the same. Items that exhibit sticky price behavior are likely also driving growth in the PCE Price Index.



#### Analyst Certification

The views expressed in this report solely reflect the personal views of Agron Nicaj, the primary analyst responsible for this report, about the subject securities or issuers referred to herein, and such views may not necessarily reflect the thoughts and opinions of MUFG Bank, Ltd. and its affiliates or management team. No part of such analyst's compensation was, is, or will be directly or indirectly related to the specific recommendations or views expressed herein.

#### Disclaimers

The information and views contained herein are not intended for distribution to, or use by, any person or entity in any jurisdiction or country where such distribution or use would be contrary to law or regulation or which would subject MUFG Bank, Ltd. (collectively with its various offices and affiliates, "MUFG Bank") to any registration requirement within such jurisdiction or country. The information and views contained herein are provided for general informational purposes only, are subject to change, and are not intended to be, nor should be used, or considered, as an offer, or the solicitation of an offer, to sell or to buy or to subscribe to or for securities or any other financial instruments, and do not constitute specific investment, legal, tax or other advice or recommendations. The information contained herein reflects the thoughts and opinions of the noted authors only, and such information does not necessarily reflect the thoughts and opinions of MUFG or its management team. Neither this nor any other communication prepared by MUFG Bank should be construed as investment advice, a recommendation to enter into a particular transaction or pursue a particular strategy, or any statement as to the likelihood that a particular transaction or strategy will be effective and it does not take into account the specific investment objectives, financial situation, or the particular needs of any specific person who may receive this information. Any information relating to performance contained herein is illustrative and no assurance is given that any indicative returns, performance or results, whether historical or hypothetical, will be achieved. Before entering into any particular transaction, you should consult an independent financial, legal, accounting, tax, or other advisor as may be appropriate under the circumstances. In any event, any decision to enter into a transaction will be yours alone, not based on information prepared or provided by MUFG Bank. MUFG Bank hereby disclaims any responsibility to you concerning the characterization or identification of terms, conditions, and legal or accounting, or other issues or risks that may arise in connection with any particular transaction or business strategy. While MUFG Bank believes that any relevant factual statements contained herein, and any assumptions on which such statements are based, are in each case accurate, neither the authors nor MUFG have independently verified its accuracy, and such information may be incomplete or condensed. The information is provided "AS IS". The authors and MUFG do not warrant the accuracy of the materials provided herein, either expressly or implied, for any particular purpose and expressly disclaims any warranties of merchantability or fitness for a particular purpose. The authors and MUFG cannot and do not guarantee the accuracy, validity, timeliness or completeness of any information or data made available to you for any particular purpose. MUFG Bank may have issued, and may in the future issue, other reports that are inconsistent with or that reach conclusions different from the information and views contained herein. Such other reports, if any, reflect the different assumptions, views and/or analytical methods of the analysts who prepared them, and MUFG Bank is under no obligation to ensure that such other reports are brought to your attention.

© 2024, MUFG Bank, Ltd. All Rights Reserved.

#### About MUFG and MUFG Americas

Mitsubishi UFJ Financial Group, Inc. (MUFG) is one of the world's leading financial groups. Headquartered in Tokyo and with over 360 years of history, MUFG has a global network with approximately 2,000 locations in more than 40 countries. MUFG has nearly 120,000 employees and offers services including commercial banking, trust banking, securities, credit cards, consumer finance, asset management, and leasing. The Group aims to "be the world's most trusted financial group" through close collaboration among our operating companies and flexibly respond to all the financial needs of our customers, serving society, and fostering shared and sustainable growth for a better world. MUFG's shares trade on the Tokyo, Nagoya, and New York stock exchanges.

MUFG's Americas operations, including its offices in the U.S., Latin America, and Canada, are primarily organized under MUFG Bank, Ltd. and subsidiaries, and are focused on Global Corporate and Investment Banking, Japanese Corporate Banking, and Global Markets. MUFG is one of the largest foreign banking organizations in the Americas. For locations, banking capabilities and services, career opportunities, and more, visit www.mufgamericas.com.

