

MUFG LATIN AMERICA TOPICS



Mexico's Macroeconomic
Performance: Q3 2017 GDP and
Current Economic Indicators

MUFG UNION BANK, N.A.
ECONOMIC RESEARCH (NEW YORK)

KAREN MARTINEZ Latin America Economist +1(212)782-5708 KMartinez@us.mufg.jp

The Bank of Tokyo-Mitsubishi UFJ, Ltd. A member of MUFG, a global financial group

5 JANUARY 2018

Overview

Mexico's GDP grew by 1.5% YoY in Q3 2017, the slowest pace since the fourth quarter of 2013.

Household consumption grew 3.1% YoY in Q3 2017, a deceleration from the previous quarter. One factor that could be behind the slightly lower growth rate of household consumption is the high interest rates that are affecting household debt, principally consumer credit. The performance of household consumption is still robust and was supported by a strengthening of the labor market.

Mexico reported a contraction of 0.8% YoY in Gross Fixed Capital Formation (GFCF) in Q3 2017. While still negative, GFCF experienced an improvement from the previous quarter. The uncertainties from the ongoing negotiation regarding NAFTA remain high and could be one of the factors affecting private investment.

After reaching its highest point in August at 6.7% YoY, inflation has plateaued from August through November. Inflation has continued to remain at a level well above the target range as a result of higher global oil prices, a weak peso and the implementation of the last stage of an energy reform. The Central Bank increased the interest rate to 7.25% at its last meeting in December.

It is expected that Mexican GDP growth will decelerate slightly in 2017 (2.0% YoY) from its growth rate in 2016 (2.3% YoY). For 2018, similar GDP growth is expected (2.0% YoY).



1. GDP, Economic activity

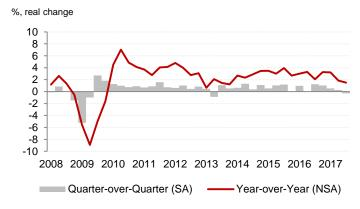
Mexico's GDP grew by 1.5% YoY in Q3 2017, the slowest pace since the fourth quarter of 2013 (Figure 1). On a quarter-over-quarter basis (compared to Q2 2017), Mexico's GDP contracted by 0.3%.

GDP by Sector

On the production side, although the service sector continues to be the main motor of economic growth in Mexico, growing 2.5% YoY in Q3 2017 (Figure 2), its pace of growth was much slower than in Q2 2017 (4.2%). The retail sector suffered the largest slowdown in comparison to the previous quarter.

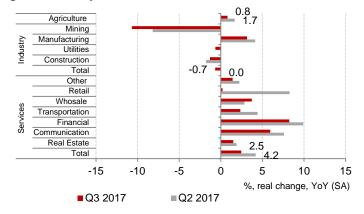
industry In contrast. the sector contracted (-0.7% YoY) in Q3 2017 with the mining sector contracting 10.7% YoY (making this the fifteenth consecutive quarter in which this sector contracted, and being the main source of overall industry sector contraction). The fall in oil production (-12.0% YoY SA in Q3) as a result of a lack of public investment in the sector and disruptions caused by natural disasters continued to be the main cause of the mining sector contraction.

Figure 1: GDP Growth



Source: INEGI (National Institute of Statistics and Geography), MUFG

Figure 2: GDP by Sector



Source: INEGI, MUFG



Consumption

Household consumption grew 3.1% YoY in Q3 2017, a deceleration from the previous quarter (Figure 3).

One factor that could be behind the slightly lower growth rate of household consumption is the high interest rates that are affecting household debt, principally consumer credit (Figure 4).

The growth in Q3 2017, although a deceleration in comparison with the growth rate achieved in Q2 2017, was still higher than the average growth over the past 5 years (2.6%). The performance of household consumption is still robust and was supported by a strengthening of the labor market, with solid job creation during the first three quarters of 2017 (Figure 5).

Consumer confidence has been improving and, in November, the index rose to 88.8, about 18 points higher than the low it experienced in January this year (70.3).

Figure 3: Consumption

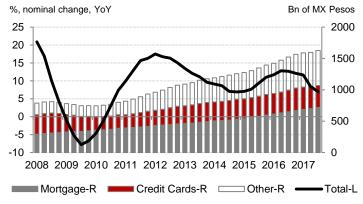
%, real change, YoY (SA)

8
4
0
-4
-8
2008 2009 2010 2011 2012 2013 2014 2015 2016 2017

Government
Household

Source: INEGI, MUFG

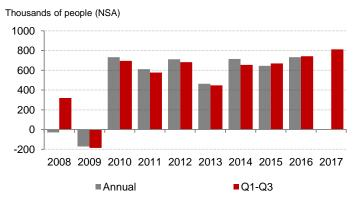
Figure 4: Household Debt



Note: Other includes personal loans, automotive and household goods loans and other types of credit. Credit cards and other are part of consumer credit.

Source: INEGI, MUFG

Figure 5: Net Formal Job Creation



Note: Workers affiliated to the IMSS (Mexican Social Security Institute). Source: Secretariat of Labor and Social Welfare, MUFG

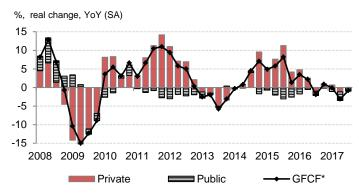


Investment

Mexico reported a contraction of 0.8% YoY in Gross Fixed Capital Formation (GFCF) in Q3 2017 (Figure 6). While still negative, GFCF experienced an improvement from the previous quarter.

The factors affecting investment could be the negative tendency of public investment (-5.0% YoY during Q3 2017), due to the government austerity efforts, which are affecting investment in construction. Private investment continued with its lackluster performance. The uncertainties from the ongoing negotiation

Figure 6: Private and Public Investment Contribution to GFCF



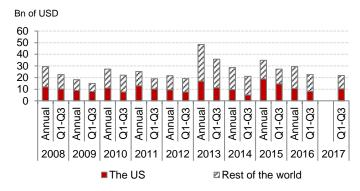
*Gross Fixed Capital Formation Source: INEGI, MUFG

regarding NAFTA remain high and could be one of the factors affecting private investment.

Business confidence, while still low and on the pessimistic side of the scale, is improving (49.5 points in November, around 7 points higher than in February when it reached its lowest point during 2017).

FDI¹ (Foreign direct investment) inflows decreased around 3.5% the first three guarters of 2017 in comparison with the same period from 2016 (Figure 7). While investment from the US increased 26.7%² during the aforementioned investment from the rest of the world fell by 20.8%. The sector that has seen the biggest drop in FDI during the first three quarters of 2017 was manufacturing³, which contracted by 30.0% YoY. It is expected that FDI will decelerate in 2017 and if the uncertainties regarding the NAFTA renegotiations continue, this will likely affect FDI going forward.

Figure 7: Foreign Direct Investment from the US and the Rest of the World



Source: Secretariat of Economy, MUFG

³ The chemical and plastic industries that account for about 15% of the manufacturing sector are the ones that contracted the most (80.0% and 51.1% respectively).



¹ FDI accounted for around 13% of GFCF in 2016.

² FDI from the US to the manufacturing sector, principally the automotive sector, increased substantially during Q1-Q3 2017 (14.5%YoY increase for the manufacturing sector as a whole and a 105.2% YoY increase for the automotive sector (automobiles and auto parts)). This could be explained by the increased demand from the US, which is consistent with the increase in exports that the automotive sector experienced during the same period.

Mexico's external sector

Mexico's current account deficit reached 13.7 Billion of USD (Q1-Q3 2017), which is 32.3% smaller than in the same period in 2016.

The narrowing of the deficit so far in 2017 is mainly due to the gradual recovery of the global economy, resulting in an expansion of exports in 2017 (9.3% YoY Q1-Q3 2017). In particular, automotive exports have experienced steady growth during the first three quarters of 2017 (Figure 8).

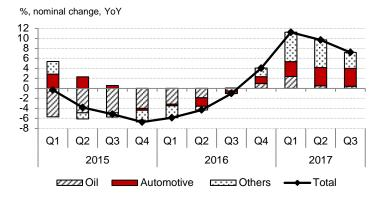
Imports also registered an increase (although less than that of exports) throughout the first three quarters of 2017 (Figure 9). The increase in imports of intermediate goods is consistent with the increase in manufacturing exports. The slowdown of imports of capital goods corresponds to the fall in investment highlighted in the previous section.

2. Inflation and Monetary Policy

After reaching its highest point in August at 6.7% YoY, inflation has plateaued from August through November (Figure 10).

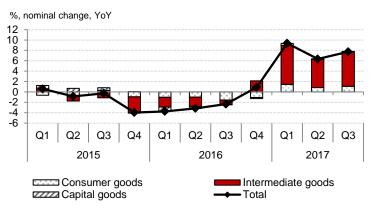
Inflation has continued to remain at a level well above the target range as a result of higher global oil prices, a weak peso and the implementation of the last stage of an energy reform (the final liberalization of energy prices took place in November 2017).

Figure 8: Contribution by Sector to Exports of Goods



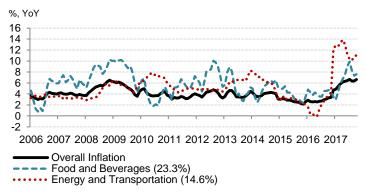
Source: Bank of Mexico (Central Bank of Mexico), MUFG

Figure 9: Contribution by Sector to Imports of Goods



Source: Bank of Mexico, MUFG

Figure 10: Food and Beverages Prices, Energy and Transportation Price and Overall Inflation

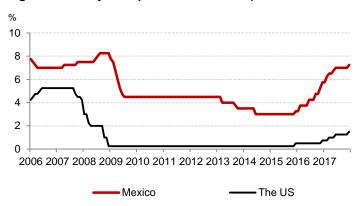


Note: The number in the bracket is the weight on overall inflation (2010). Source: INEGI, MUFG



The Central Bank increased the interest rate to 7.25% at its last meeting in December (Figure 11). This is consistent with higher than average inflation and also mirrors the recent increases in interest rates in the US, where the Federal Reserve is in the process of normalizing its monetary policy.

Figure 11: Policy Rate (Mexico and The US)



Source: Bank of Mexico, Federal Reserve of USA, DataStream, MUFG

3. Overall Outlook

It is expected that Mexican GDP growth will decelerate slightly in 2017 (2.0% YoY) from its growth rate in 2016 (2.3% YoY). A contributing factor to this slowdown could be the two earthquakes Mexico experienced in September.

For 2018, similar GDP growth is expected (2.0% YoY). Household consumption has been more resilient than expected. Nonetheless, household consumption is expected to decelerate as high inflation dents purchasing power and credit conditions tighten due to the increases in interest rates. Investment is expected to contract in 2017, but it is expected to have a slight rebound in 2018. The construction sector may begin to dig out of the big hole it has been in and could be buoyed by the reconstruction that will take place because of the earthquake. Investment in the energy sector could also increase due to the energy reform that was recently implemented.

The inflation rate is expected to end 2017 above the upper band of the inflation target, and to decrease to around the upper band of the target by the end of 2018.

There will be presidential elections in Mexico in July 2018.



For reference to our previous reports, see our website at: http://researchreports.mufg-americas.com/reports/economic-research

The information herein is provided for information purposes only, and is not to be used or considered as an offer or the solicitation of an offer to sell or to buy or subscribe for securities or other financial instruments. Neither this nor any other communication prepared by The Bank of Tokyo-Mitsubishi UFJ, Ltd. (collectively with its various offices and affiliates, "BTMU") is or should be construed as investment advice, a recommendation to enter into a particular transaction or pursue a particular strategy, or any statement as to the likelihood that a particular transaction or strategy will be effective in light of your business objectives or operations. Before entering into any particular transaction, you are advised to obtain such independent financial, legal, accounting and other advice as may be appropriate under the circumstances. In any event, any decision to enter into a transaction will be yours alone, not based on information prepared or provided by BTMU. BTMU hereby disclaims any responsibility to you concerning the characterization or identification of terms, conditions, and legal or accounting or other issues or risks that may arise in connection with any particular transaction or business strategy. While BTMU believes that any relevant factual statements herein and any assumptions on which information herein are based, are in each case accurate, BTMU makes no representation or warranty regarding such accuracy and shall not be responsible for any inaccuracy in such statements or assumptions. Note that BTMU may have issued, and may in the future issue, other reports that are inconsistent with or that reach conclusions different from the information set forth herein. Such other reports, if any, reflect the different assumptions, views and/or analytical methods of the analysts who prepared them, and BTMU is under no obligation to ensure that such other reports are brought to your attention. The Bank of Tokyo-Mitsubishi UFJ, Ltd. retains copyright to this report and no part of this report may be reproduced or redistributed without the written permission of The Bank of Tokyo-Mitsubishi UFJ, Ltd. The Bank of Tokyo-Mitsubishi UFJ, Ltd. expressly prohibits the re-distribution of this report to Retail Customers, via the internet or otherwise and The Bank of Tokyo-Mitsubishi UFJ, Ltd., its subsidiaries or affiliates accept no liability whatsoever to any third parties resulting from such re-distribution.

