Bank of Tokyo-Mitsubishi UFJ BTMU LATIN AMERICA TOPICS

Economic Research Group (New York)

MEXICO: INDICATIONS OF GRADUAL GROWTH RECOVERY

3Q13 GDP result: Economic activity rebounds

Mexico's 3Q13 GDP result indicates a gradual recovery from the deceleration during 1H13 that was owed to weakness of external and domestic factors. The rebound of growth in 3Q was led by the external sector, especially manufacturing, while domestic demand remains sluggish.

Real GDP expanded 0.8% quarter-on-quarter (qoq/sa) in 3Q after having contracted by a revised 0.6% qoq/sa in 2Q, according to results released last week. (Figure 1.) In annualized seasonally-adjusted terms, growth accelerated to 3.4% from a decline of 2.2% in 2Q. Despite this improvement, the growth pace remains moderated; GDP expanded 1.3% yoy and 1.2% year-to-date as this year's deceleration has been owed to a combination of weakness in manufacturing and exports, slowed construction activity, and low government spending.

Data for 2Q was revised upwards to -0.6% qoq/sa (from -0.7%) and to 1.6% yoy (from 1.5%).

Externally-driven sectors are underpinning modest growth recovery

Growth in 3Q was driven by the industry and services sectors, both which recovered from quarterly contractions in 2Q. (Figure 2.)

Industry grew 0.9% qoq/sa, halting four consecutive quarters decline, as the externally-driven manufacturing sector accelerated. However, the slowdown of the construction sector weighed on industry's growth in annual terms. Industry contracted -0.6% yoy (vs -0.3% yoy in 2Q). Construction fell 6.9% yoy (vs -3.6% yoy in 2Q), and the pick-up of construction activity is likely to continue to be slow while the largest homebuilders restructure and the government redefines its housing program. On the other hand, the export-oriented manufacturing segment accelerated 2.9% yoy in 3Q from 1.9% yoy in 2Q upon broad-based improvement. It is noteworthy that both automobile production and non-automobile production have picked up. Indeed, the computer, electronic appliance, and other machinery and equipment export segments are on an upward growth trend since April. (Figure 3.)

The services sector posted the strongest performance—despite still-sluggish domestic demand—on account of segments tied to external demand. Services grew 1.3% qoq/sa, improving from -0.4% qoq/sa in 2Q. In annual terms, however, its expansion of 2.3% yoy is below 2.6% yoy in 2Q and unchanged from the year-to-date figure posted in 1H. Reflecting weak private consumption, retail sales growth has contracted for two consecutive months. It fell 4% yoy in September, compared to a drop of 2.2% yoy in August, during a month in which the result was impacted by two hurricanes and heavy rainfall. Employment growth in commercial sales has held up, however, with a 2.5% yoy expansion. Domestic demand should strengthen by 1Q14 as economic activity accelerates. Meanwhile, the government has begun to deliver higher public expenditures to sustain the recovery of growth.

Gradual cyclical growth acceleration in 2014

Mexico's 3Q GDP result is in line with the expected, gradual acceleration of economic growth in 2014. While the consensus expects this year's growth to come in at 1.3%, next year's forecast is a higher 3.5%. The cyclical growth acceleration should be supported by a gradually improving external environment, larger fiscal impulse, and the Central Bank's rate cuts in 2013.

Manufacturing should continue to underpin the recovery as the external environment becomes more supportive of higher demand for Mexican auto and non-auto exports. Also, the government's 2014 budget will widen the fiscal deficit to 1.5% of GDP, from an estimated - 0.4% this year. This will support higher consumption and investment expenditures as the government retakes its public spending, though the expansionary impulse seems too large in our view. Moreover, following Banxico's two 25bp cuts in September and October, the negative real rate should support economic activity. Banxico has indicated its intent to keep the policy rate on hold, and we expect it to remain at 4% for the rest of 2013 and all of 2014.

The reform agenda presents opportunities to elevate structural growth. The energy reform which would open the oil, gas, and electricity sectors to some degree of private investment could receive votes before the end of Congress' ordinary session on December 15th if the political reform is reviewed by end-November, a condition set by the opposition PAN party.

November 26th 2013

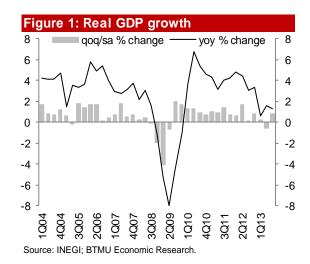
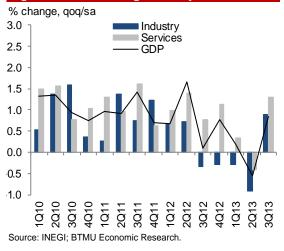
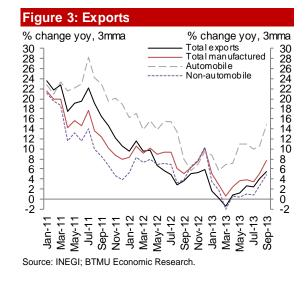
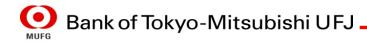


Figure 2: Real GDP growth by main sectors







For historical data and commentary following BTMU's Economic News Releases, see our website at: http://www.bk.mufg.jp/report/ecolatin2013/index.htm

The information herein is provided for information purposes only, and is not to be used or considered as an offer or the solicitation of an offer to sell or to buy or subscribe for securities or other financial instruments. Neither this nor any other communication prepared by The Bank of Tokyo-Mitsubishi UFJ, Ltd. (collectively with its various offices and affiliates, "BTMU") is or should be construed as investment advice, a recommendation to enter into a particular transaction or pursue a particular strategy, or any statement as to the likelihood that a particular transaction or pursue a particular transaction, you are advised to obtain such independent financial, legal, accounting and other advice as may be appropriate under the circumstances. In any event, any decision to enter into a transaction will be yours alone, not based on information prepared or provided by BTMU. BTMU hereby disclaims any responsibility to you concerning the characterization or identification of terms, conditions, and legal or accounting or other issues or risks that may arise in connection with any particular transaction or suranty regarding such accuracy and shall not be responsible for any inaccuracy in such statements or assumptions. Note that BTMU may have issued, and may in the future issue, other reports that are inconsistent with or that reach conclusions different from the information set forth herein. Such other reports, if any, reflect the different assumptions, views and/or analytical methods of the analysts who prepared them, and BTMU is under no obligation to ensure that such other reports are brought to you reaching and information prepared or provided by BTMU and the construction or warranty regarding such accuracy and shall not be responsible for any inaccuracy in such statements or assumptions. Note that BTMU may have issued, and may in the future issue, other reports that are inconsistent with or that reach conclusions different from the information set forth herein.